

Investment Objective

IXIOS Gold, a French SICAV UCITS fund, is a thematic sub-fund designed for investors seeking a long term investment in precious metals producers. The Objective is to outperform the NYSE Arca Gold Miners Net Total Return Index.

Fund Size: US\$ 234.98 mln



Cumulative Performance (net of fees)	1 Month	YTD	1 Year	Since inception	Since inception relative
Ixios Gold I	-5.37%	-5.37%	42.24%	107.98%	35.46%
NYSE ARCA GOLD Index - USD	-3.82%	-3.82%	20.69%	72.53%	-

Cumulative Performance (net of fees)	1 Month	YTD	1 Year	Since inception	Since inception relative
Ixios Gold F	-5.05%	-5.05%	43.88%	71.26%	33.45%
Ixios Gold S	-5.79%	-5.79%	n.a.	-7.29%	6.95%
Ixios Gold P	-5.05%	-5.05%	42.72%	68.79%	32.19%
Ixios Gold I	-5.37%	-5.37%	42.24%	107.98%	35.46%
Ixios Gold P - EUR	-4.92%	-4.92%	28.88%	43.25%	25.38%
Ixios Gold I - EUR	-4.83%	-4.83%	29.12%	39.95%	27.38%
NYSE ARCA GOLD Index - EUR	-3.13%	-3.13%	10.09%	12.57%	-

Inception for NYSE ARCA GOLD Index - USD / EUR is the I / I - EUR share classes inception

Risk Profile SRRI

Lower Risk Potentially lower return 1 2 3 4 5 6 7 Potentially higher return

Sub-fund Facts

Fund inception date: 29/05/2019

Recommended investment period: > 5 years

Fund domicile: France

Management Company: Ixios Asset Management

Custodian: Société Générale

Share-classes Facts

ISIN Codes:

F Class: FR0013412871
S Class: FR0013476165
I Class: FR0013412889
I - EUR Class: FR0013447737
P Class: FR0013412897
P - EUR Class: FR0013447752

Minimum Subscription:

o F Class: Closed to new subscribers

S Class: USD 15,000,000
 I Class: USD 100,000
 I - EUR Class: EUR 100,000
 P & P - EUR Class: 1 share

Fixed Management Fees:

o F Class: 0.80%

o S Class: 1.00%

I & I - EUR Class: 1.35%P & P - EUR Class: 2.00%

Performance Fees: 15% over benchmark with High Water

Mark absolute

Main Risks

The main risks of the UCITS are: Discretionary management risk;

Equity risk; Liquidity risk;

Concentration risk:

Exchange rate risk;

For more information on the risks, please refer to the prospectus of the UCITS.

Management Team Commentary



DAVID FINCH, CEO

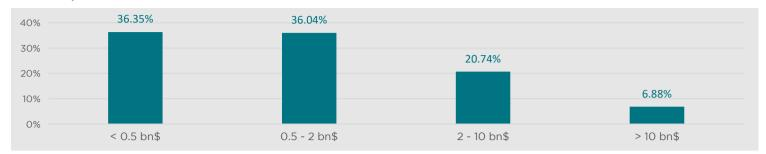


NAN ZHANG, CFA

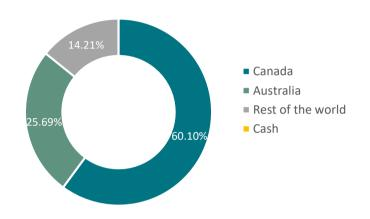
After a very strong start to January the gold price resumed its correction pattern of the past few months ending the month down 2.7%. The GDM Index fell by 3.8% while your fund did rather worse at -5.4% as our Australian stocks missed out on the small month end rally in the US time zone. Last month K92 became our second largest holding, rising by 12.5% very much against the trend as it released some exploration results on ground close to the existing mine which imply that the total resource is probably double what the market is currently pricing. GoGold rose by another 11% as it released a series of drill results which continue to impress the market. On the negative side some of Australian holdings continued to suffer from the general sell-off and underperfromed despite some now very compelling valuations. Gold has been troubled in recent months by the rise in nominal US rates, concerns that the Fed may taper early in the face of a sharp economic recovery and a small rally in the USD. In fact, short term inflation expectations have risen faster than nominal rates since the start of the year causing 5yr real rates to continue to fall while the USD rally is starting to reverse. Since the start of February gold and gold miners have started to recover and we expect this trend to continue.



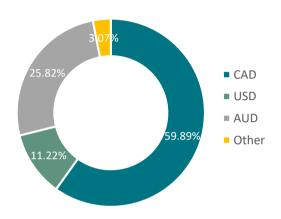
Market Cap Breakdown



Country Breakdown



Currency Breakdown



Top 5 Holdings

Company Name	Country	Weight
Westgold Resources	Australia	4.01%
K92 Mining	Canada	3.88%
SSR Mining	Canada	3.52%
West African Resources	Australia	3.39%
Alamos Gold	Canada	3.30%
Total		18.11%

Risk Indicators

Risk Indicators	1 Year	Since inception
Volatility - I USD	46.67%	39.43%
Volatility - Benchmark	47.21%	39.90%
Tracking Error	15.91%	14.07%
Information Ratio	1.35	1.16

Source: Ixios AM

Disclaimer

This document has been issued by IXIOS Asset Management, a UCITS investment management firm registered with the AMF under the number GP-19000010 (the Investment Management Company). This document is non-binding and its content is exclusively designed for information purposes of qualified investors, professional clients or eligible counterparts.

The information provided in this document must not be considered as an offer to buy or sell any IXIOS Asset Management product or service and should not be considered as an investment solicitation, invitation or recommendation to enter any investment transaction. It is provided to you for information purposes only. Investors considering subscribing for the SICAV should read carefully the full prospectus and the most recent Key Investor Information Document (KIID), which provide full product details including investments charges and risks. The sub-fund does not offer a capital guarantee and is exposed to a risk of loss in capital. Investors are then invited to consult the risk factors section of the prospectus. IXIOS GOLD is a sub-fund of IXIOS FUNDS SICAV. The SICAV's registered office is 6, rue Ménars 75002 Paris.

The prospectus and the list of the countries for distribution to non-professional investors are available from the investment management company upon request. In particular, the investment sub-funds cannot be offered or sold, directly or indirectly, in the United States or to or for the benefit of a US PERSON, according to the definition of «regulation S». The contents of this document cannot be reproduced, in full or in part, or distributed to third parties, without prior written approval of IXIOS Asset Management.