IXIOS GOLD



Signatory of: Principles for Responsible Investment



Monthly Report 30/09/2021

Investment Objective

IXIOS Gold, a French SICAV UCITS fund, is a thematic sub-fund designed for investors seeking a long term investment in precious metals producers. The Objective is to outperform the NYSE Arca Gold Miners Net Total Return Index.



Cumulative Performance (net of fees)	1 Month	YTD	1 Year	Since inception	Since inception relative
lxios Gold I - USD NYSE ARCA GOLD Index - USD	-8.44%	-14.61%	-13.81%	87.69%	40.68%
	-9.78%	-18.04%	-24.18%	47.01%	-

Cumulative Performance (net of fees)	1 Month	YTD	1 Year	Since inception	Since inception relative
Ixios Gold F	-8.40%	-13.80%	-12.90%	55.48%	38.05%
Ixios Gold S	-8.42%	-13.89%	-11.80%	-15.26%	11.67%
Ixios Gold I	-8.44%	-14.61%	-13.81%	87.69%	40.68%
Ixios Gold P	-8.49%	-14.47%	-13.79%	52.05%	35.65%
Ixios Gold I - EUR	-6.75%	-9.99%	-12.89%	32.37%	31.82%
Ixios Gold P - EUR	-6.80%	-10.42%	-13.52%	34.96%	29.67%
NYSE ARCA GOLD Index - EUR	-8.11%	-13.47%	-23.28%	0.55%	-

Inception for NYSE ARCA GOLD Index - USD / EUR is the I / I - EUR share classes inception

Management Team Commentary



DAVID FINCH, CEO

NAN ZHANG, CFA

Gold had another poor month falling by 3.2% while the GDX fell by 9.7%. It will be of little consolation that your fund again outperformed its benchmark falling by 8.4% and continues to generate alpha in a friendless market.

But even in the darkest days of gold mining shares there are rays of sunlight. In our portfolio we had two standout performers last month – Predictive Discovery which rose by 75% on a much better than expected resource update and Genesis, also up by 75%, where the ex-CEO of Saracen has taken the helm and added enormous credibility to the possibility that this excellent resource becomes a mine in the near future. These are obviously small positions but they contributed half of our outperformance between them.

It is a relief to report that things have improved considerably since the end of the month. Gold mining stocks have reached such an extreme low point in terms of valuation that they have become relatively insensitive to the gold price and are being bought as value stocks in their own right. It also seems that the long bear market since the August 2020 high has now discounted the prospect of rising interest rates and that investors are now focusing more on the rising tide of global inflation.

We estimate that our portfolio trades on a Price to NAV ratio of 0.4x. Those companies which are producing gold (as opposed to explorers and developers) trade on a median P/E of 9x and a FCF yield of 15%. One mid-cap producer we own trades on a P/E of 3.2x and a FCF yield of 28%. These are such deep value ratios in both relative and absolute terms that the sector is finally starting to attract some interest from generalist investors.

Risk Profile SRRI



Sub-fund Facts

Fund inception date: 29/05/2019 Recommended investment period: > 5 years Fund domicile: France Management Company: Ixios Asset Management Custodian: Société Générale

Share-classes Facts

ISIN Codes:

- o F Class: FR0013412871
- o S Class: FR0013476165
- o I Class: FR0013412889
- O I EUR Class: FR0013447737
- P Class: FR0013412897
- O P EUR Class: FR0013447752

Minimum Subscription:

- F Class: Closed to new subscribers
- o S Class: USD 15,000,000
- o I Class: USD 100,000
- 0 I EUR Class: EUR 100,000
- O P & P EUR Class: 1 share

Fixed Management Fees:

- o F Class: 0.80%
- o S Class: 1.00%
- o I & I EUR Class: 1.35%
- O P & P EUR Class: 2.00%

Performance Fees:

15% over benchmark with	High Water Mark absolute
13/0 Over benefittatik with	ingii watei mark absolute

Main Risks

The main risks of the UCITS are: Discretionary management risk; Equity risk; Liquidity risk; Concentration risk; Exchange rate risk; For more information on the risks, please refer to the prospectus of the UCITS.

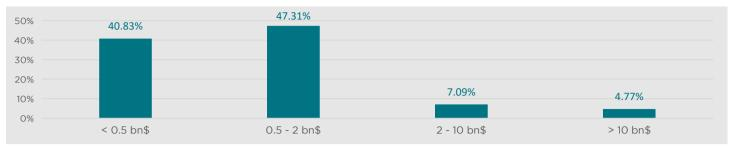
Past performance is not an indication of future performance. It may vary over time. Reported performance is net of fees.

IXIOS GOLD



30/09/2021

Market Cap Breakdown



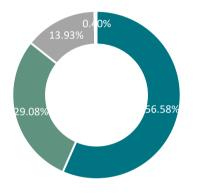
Signatory of:

PRI

Principles fo Responsible nvestmen

LUXFLAG

Country Breakdown



- Canada
- Australia
- Rest of the world

Weight

5.27%

4.78%

4.75%

3.82%

3.55%

22.17%

Cash

Country

AUSTRALIA

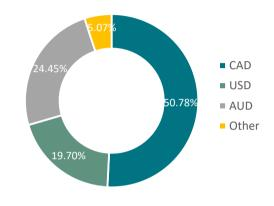
CANADA

CANADA

CANADA

SOUTH AFRICA

Currency Breakdown



Risk Indicators

Risk Indicators	1 Year	Since inception		
Volatility - I USD	29.12%	36.40%		
Volatility - Benchmark	29.27%	36.56%		
Tracking Error	15.29%	14.94%		
Information Ratio	0.68	0.87		

		ESG Indicators	coverage ratio	Fund	Universe
ESG factors are fully integrated into the investment process of Ixios Gold fund through best-in-universe approach. ESG reporting is available on our website for more information.	Board Independence (%)	91%	69%	37%	
	Female Executives (%)	91%	8%	6%	
	Carbon Intensity (tCO2 / M\$ sales)	44%	202	424	
	UN Global Compact Signatories (#)	91%	2	29	

Source: Ixios AM

Disclaimer

Top 5 Holdings

Company Name

OceanaGold Corp

Alamos Gold Inc

K92 Mining

Total

DRDGOLD Ltd

Kirkland Lake Gold Ltd

This document has been issued by IXIOS Asset Management, a UCITS investment management firm registered with the AMF under the number GP-19000010 (the Investment Management Company). This document is non-binding and its content is exclusively designed for information purposes of qualified investors, professional clients or eligible counterparts. The information provided in this document must not be considered as an offer to buy or sell any IXIOS Asset Management product or service and should not be considered as an investment solicitation, invitation or recommendation to enter any investment transaction. It is provided to you for information purposes only. Investors considering subscribing for the SICAV should read carefully the full prospectus and the most recent Key Investors Information Document (KIID). Which provide full provide full including including investments charges and ticks. The sub-fund does not

carefully the full prospectus and the most recent Key Investor Information Document (KIID), which provide full product details including investments charges and risks. The sub-fund does not offer a capital guarantee and is exposed to a risk of loss in capital. Investors are then invited to consult the risk factors section of the prospectus. IXIOS GOLD is a sub-fund of IXIOS FUNDS SICAV. The SICAV's registered office is 6, rue Ménars 75002 Paris. The prospectus and the list of the countries for distribution to non-professional investors are available from the investment management company upon request. In particular, the investment

The prospectus and the list of the countries for distribution to non-professional investors are available from the investment management company upon request. In particular, the investment sub-funds cannot be offered or sold, directly or indirectly, in the United States or to or for the benefit of a US PERSON, according to the definition of «regulation S». The contents of this document cannot be reproduced, in full or in part, or distributed to third parties, without prior written approval of IXIOS Asset Management.

IXIOS ASSET MANAGEMENT • 6 RUE MENARS 75002 PARIS • CONTACT@IXIOS-AM.COM • IXIOS-AM.COM